



FOR LEASE

BONAVENTURE DISTRIBUTION

15305, 15309 & 15311 128 Avenue Edmonton, AB

MULTIPLE CONFIGURATIONS 56,627 SF UP TO 173,318 SF

AVAILABLE AUGUST - OCTOBER 2025

DOCK & GRADE LOADING

dream

1.12 - 3.00 +/- ACRES OF YARD

Burke Smith Partner 780 917 8344 burke.smith@cwedm.com

Andy Horvath Partner 780 917 8338 andy.horvath@cwedm.com Nicole Stewart, Unlicensed Team Coordinator 780 702 9472 nicole.pozer@cwedm.com

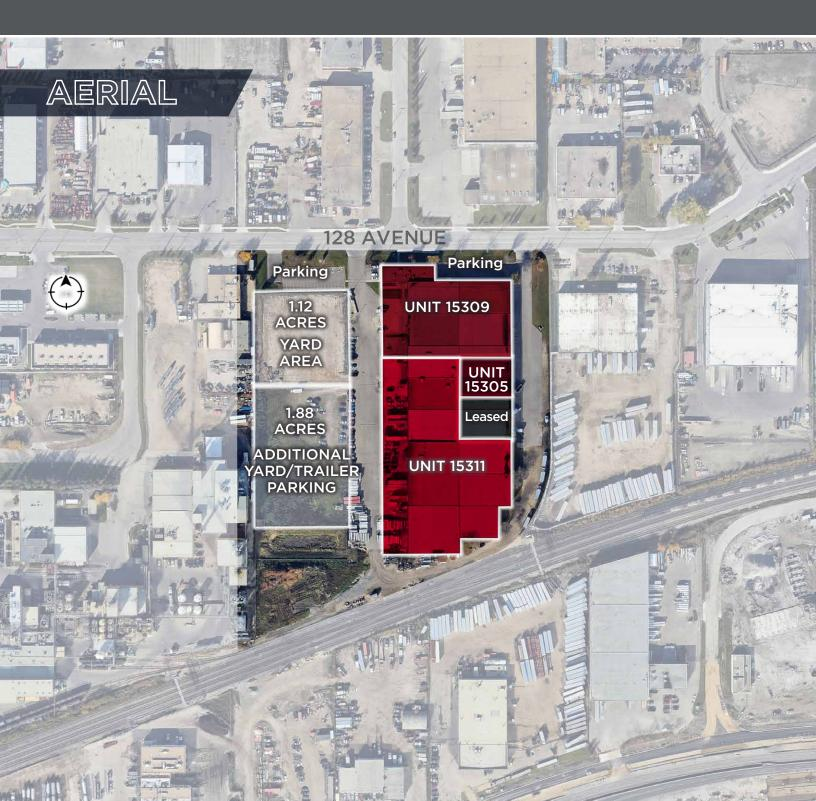
CUSTOMER ENTRANCE

Cushman & Wakefield Edmonton is independently owned and operated / A Member of the Cushman & Wakefield Alliance. No warranty or representation, express or implied, is made to the accuracy or completeness of the information contained herein, and same is submitted subject to errors, omissions, change of price,rental or other conditions, withdrawal without notice, and to any special listing conditions imposed by the property owner(s). As applicable, we make no representation as to the condition of the property (or properties) in question. Oct. 16, 2024

PROPERTY HIGHLIGHTS

3 DEMISED SPACES TOTALLING UP TO 173,318 SF ON 12.54 ACRES

- 1.12 acres of existing graveled yard \$1.25 per SF
- Potential for additional 1.88 Acres of yard
- Excellent access to major roadways including Yellowhead Trail, St. Albert Trail, 156 Street, 170 Street, and Anthony Henday Ring Road
- 2 access points to the property for drive around access



PROPERTY DETAILS

MUNICIPAL ADDRESS 15305, 15309 & 15311 128 Avenue

ZONING IM - Medium Industrial

POWER 2000 Amp, 347/600 Volt

CEILING HEIGHT 24'

LEASE RATE Entire Building: Starting at \$7.75 per SF

OPERATING COSTS Total: \$5.50 per SF (Estimated 2025, including Cam and Taxes)

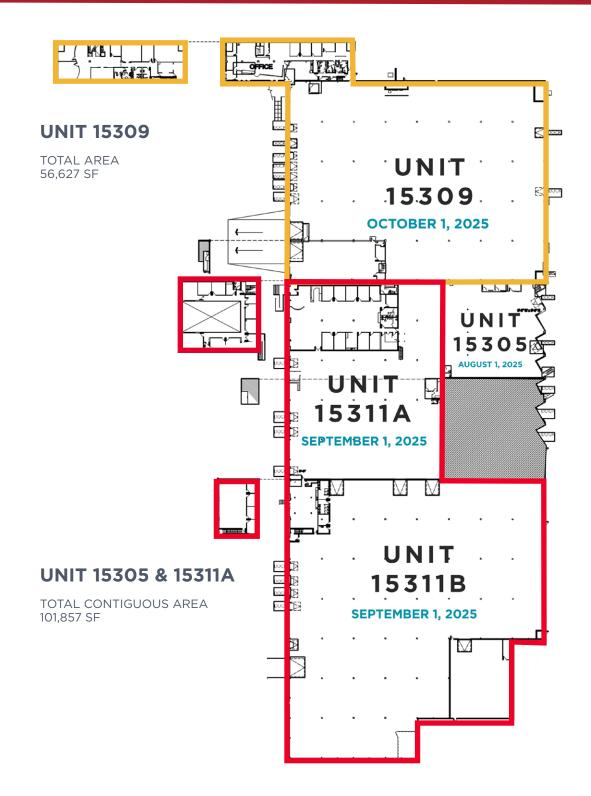
UNIT	AVAILABLE SF	LOADING	AVAILABILITY
15305	± 9,784	(2) Dock	August 1, 2025
15309	± 56,627	(7) Dock & (2) Grade	October 1, 2025
15311A	± 33,456	(4) Dock	September 1, 2025
15311B	± 68,401	(5) Dock & (1) Grade	September 1, 2025

* All spaces contiguous for a maximum total of 173,318 SF

YARD RATE \$1.25 per SF



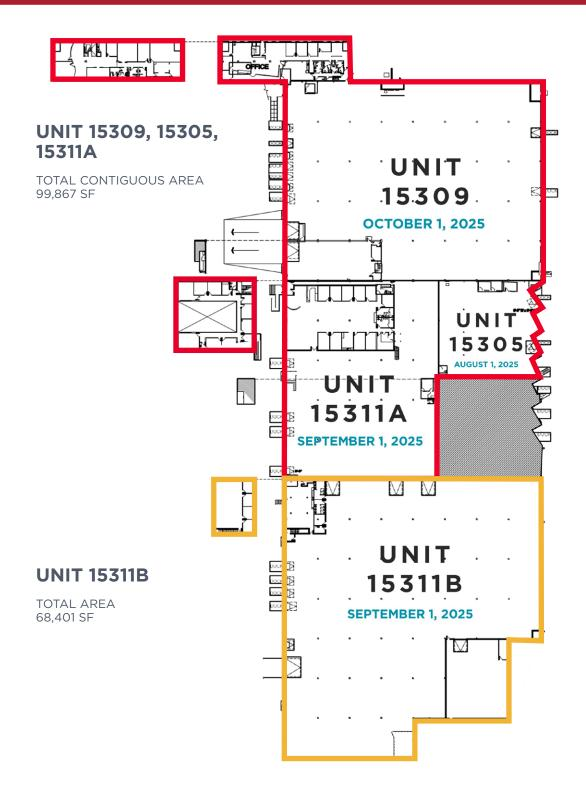
BUILDING PLAN - SCENARIO 1



LEASE RATE \$7.75 per SF OPERATING COSTS (2025) \$5.50 per SF

OPER \$5.50

BUILDING PLAN - SCENARIO 2



LEASE RATE \$7.75 per SF OPERATING COSTS (2025) \$5.50 per SF **PROPERTY PHOTOS**



ENTRANC



INTERIOR PHOTOS











dream 🗅

Dream Industrial is an innovative and customerfocused owner, operator, and developer of high-quality industrial properties. Dream Industrial invests in and manages over 71 million square feet of industrial assets in Canada, Europe, and the United States for over 1,500 occupiers operating across a diversity of sectors. The organization has a track record of delivering best-in-class modern industrial properties globally, with a development pipeline that includes approximately 6 million square feet of active projects and an additional 7 million square feet available for expansion or built-to-suit purposes. Dream Industrial is part of the Dream Group of Companies and is managed by Dream Unlimited Corp. (TSX:DRM), a leading global real estate asset manager and institutional investor with \$27 billion in assets under management. Dream Industrial is comprised of Dream Industrial REIT (TSX: DIR.UN) as well as several private vehicles.







Burke Smith Partner 780 917 8344 burke.smith@cwedm.com Andy Horvath Partner 780 917 8338 andy.horvath@cwedm.com Nicole Stewart, Unlicensed Team Coordinator 780 702 9472 nicole.pozer@cwedm.com

Cushman & Wakefield Edmonton is independently owned and operated / A Member of the Cushman & Wakefield Alliance. No warranty or representation, express or implied, is made to the accuracy or completeness of the information contained herein, and same is submitted subject to errors, omissions, change of price,rental or other conditions, withdrawal without notice, and to any special listing conditions imposed by the property owner(s). As applicable, we make no representation as to the condition of the property (or properties) in question. Oct. 16, 2024.