

Burke Smith

Partner 780 917 8344

burke.smith@cwedm.com

Andy Horvath

780 917 8338

andy.horvath@cwedm.com

Nicole Stewart, Unlicensed

Team Coordinator 780 702 9472

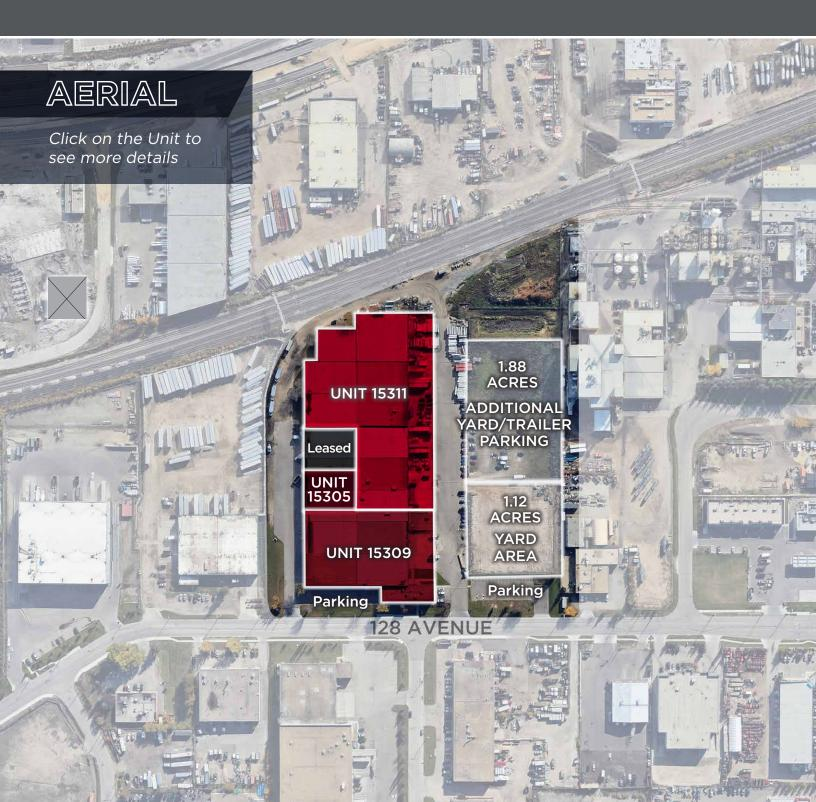
nicole.pozer@cwedm.com

Cushman & Wakefield Edmonton is independently owned and operated / A Member of the Cushman & Wakefield Alliance. No warranty or representation, express or implied, is made to the accuracy or completeness of the information contained herein, and same is submitted subject to errors, omissions, change of price, rental or other conditions, withdrawal without notice, and to any special listing conditions imposed by the property owner(s). As applicable, we make no representation as to the condition of the property (or properties) in question. Oct. 16, 2021.

PROPERTY HIGHLIGHTS

3 DEMISED SPACES TOTALLING UP TO 173,318 SF ON 12.54 ACRES

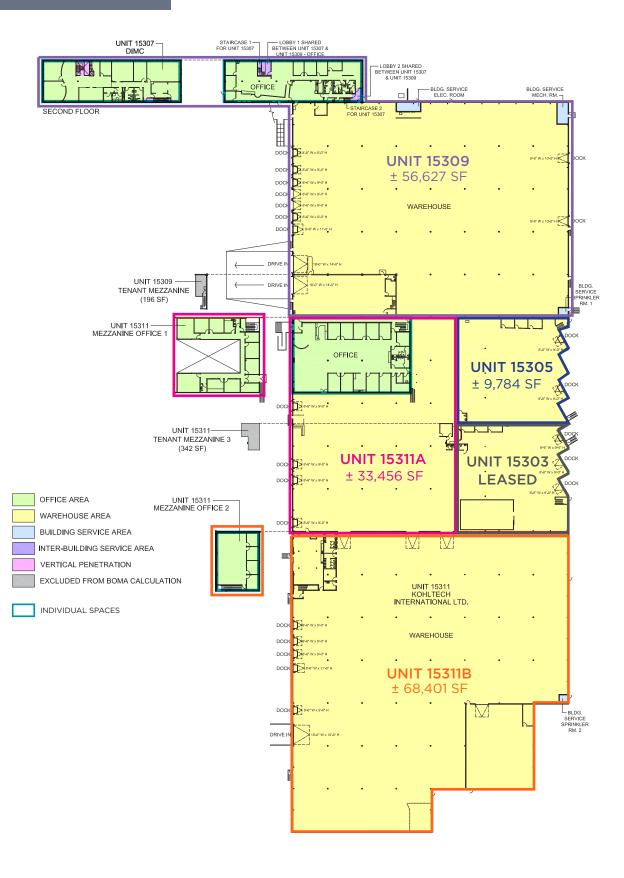
- 1.12 acres of existing graveled yard \$1.25 per SF
- Potential for additional 1.88 Acres of yard
- Excellent access to major roadways including Yellowhead Trail, St. Albert Trail, 156 Street, 170 Street, and Anthony Henday Ring Road
- 2 access points to the property for drive around access



BUILDING PLAN

Click on the Unit to see more details





PROPERTY DETAILS

MUNICIPAL ADDRESS

15305, 15309 & 15311 128 Avenue

ZONING

IM - Medium Industrial

POWER

2000 Amp, 347/600 Volt

CEILING HEIGHT

24'

LEASE RATE

Entire Building:

Starting at \$7.75 per SF

OPERATING COSTS

\$5.50 Per SF

(Estimated 2024, includes Cam & Taxes)

YARD RATE

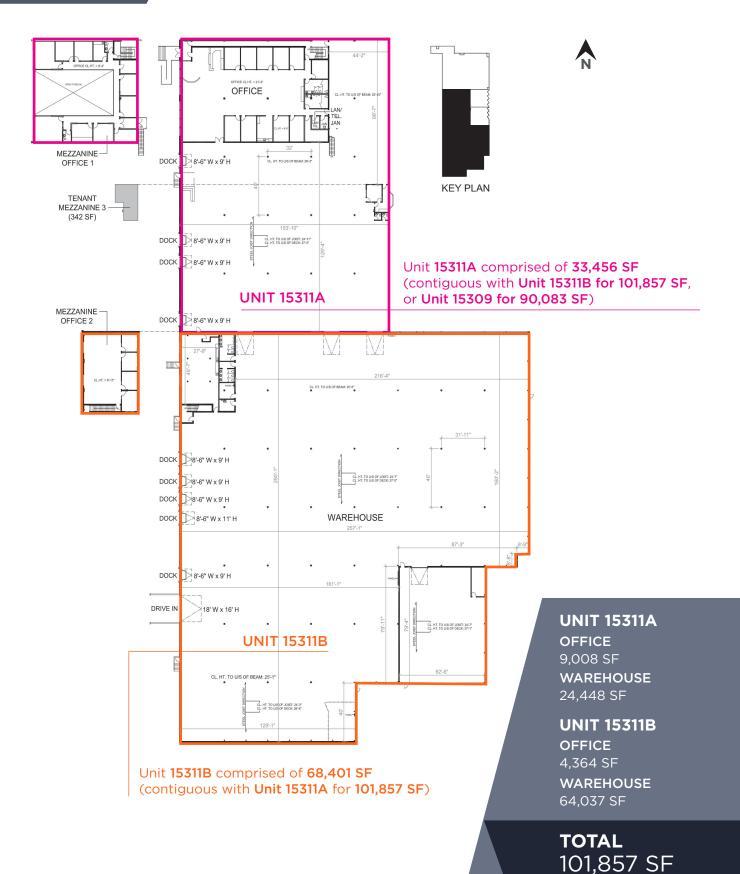
\$1.25 per SF

UNIT	AVAILABLE SF	LOADING	AVAILABILITY
15305	± 9,784	(2) Dock	August 1, 2025
15309	± 56,627	(7) Dock & (2) Grade	October 1, 2025
15311A	± 33,456	(4) Dock	September 1, 2025
15311B	± 68,401	(5) Dock & (1) Grade	September 1, 2025

^{*} All spaces contiguous for a maximum total of 173,318 SF

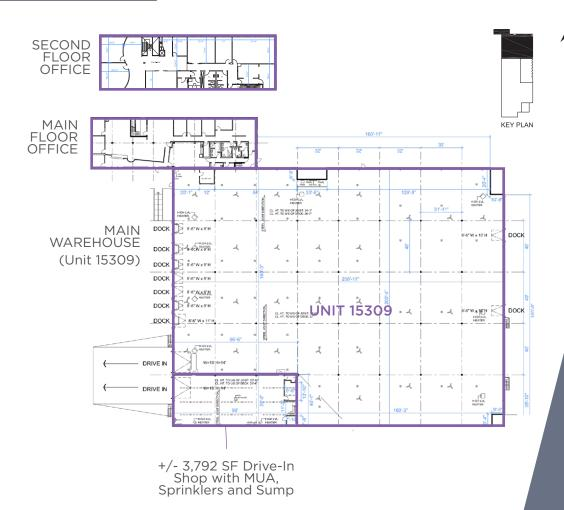


SPACE PLAN



(9) Dock and (1) Grade

SPACE PLAN



MAIN FLOOR OFFICE

MAIN WAREHOUSE 51,741 SF

4.886 SF

Additional 5.050 SF Second Floor Office available. Contact Listing Agent for more details

TOTAL 56,627 SF (7) Dock and (2) Grade

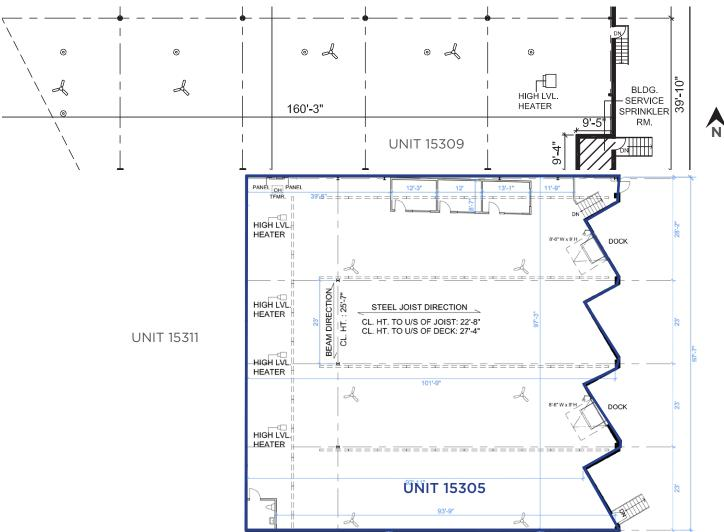
SPACE PHOTOS



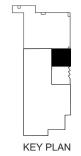




SPACE PLAN



UNIT 15303 LEASED



TOTAL 9,784 SF (2) Dock



















Burke Smith
Partner
780 917 8344
burke.smith@cwedm.com

Andy Horvath
Partner
780 917 8338
andy.horvath@cwedm.com

Nicole Stewart, Unlicensed Team Coordinator 780 702 9472 nicole.pozer@cwedm.com