

**FOR SALE** 

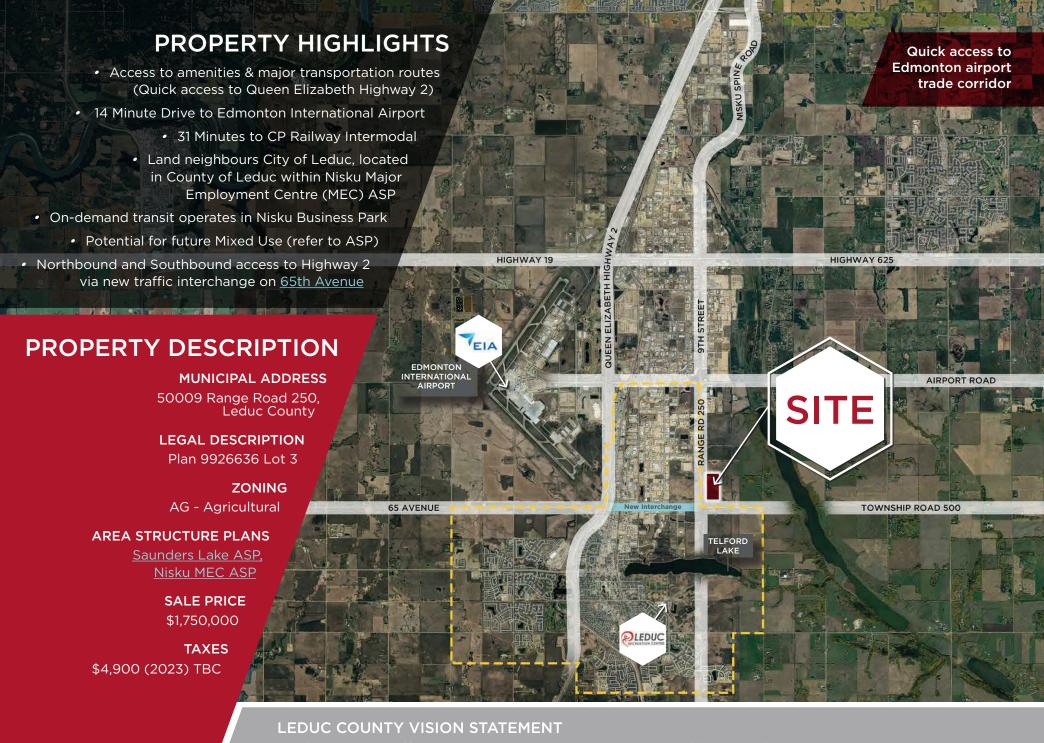
## 19.99 ACRES BORDERING CITY OF LEDUC

50009 Range Road 250, Leduc County

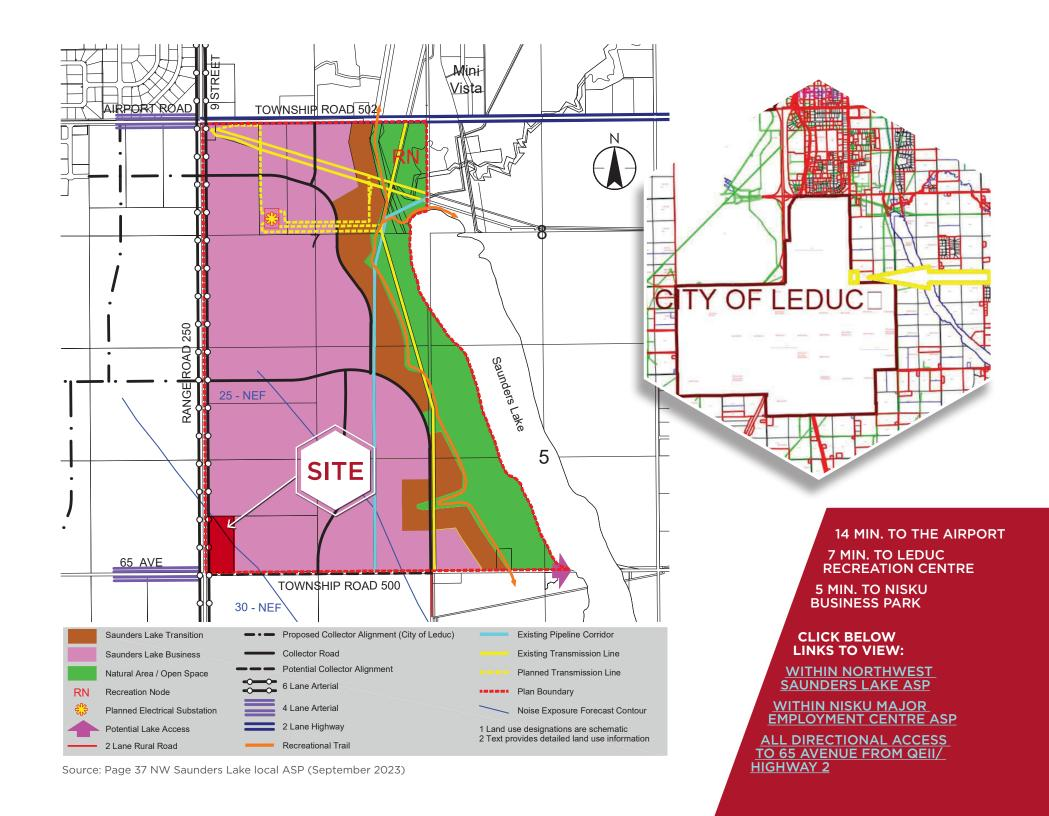
Cushman & Wakefield Edmonton Suite 2700, TD Tower 10088 102 Avenue Edmonton, AB T5J 2Z1 cwedm.com

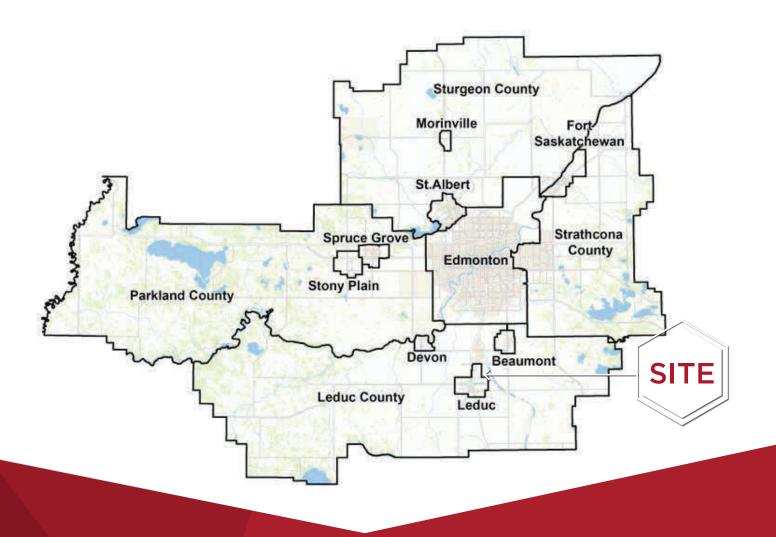
Cushman & Wakefield Edmonton is independently owned and operated / A Member of the Cushman & Wakefield Alliance. No warranty or representation express or implied is mad to the accuracy or completeness of the information contained herein, and same is submitted subject to errors, omissions, change of price, rental or other conditions, withdrawal without notice, and to any special listing conditions imposed by the property owner(s). As applicable, we make no representation as to the condition of the property for properties in question. May 09, 2024.





"Leduc County offers an economic advantage, sustainable agriculture networks, environmental leadership and unsurpassed quality of life"







**Doug Greschuk**Partner
780 722 4344

<u>/80 /22 4344</u> doug.greschuk@cwedm.com Chris Van Den Biggelaar
Associate Partner
780 701 3287
Chris.biggelaar@cwedm.com