

HIGH EXPOSURE

PeaveyMan

FOR LEASE

ST. ALBERT TRAIL RETAIL & INDUSTRIAL SHOWROOM PROPERTY

Peavey

12610 St Albert Trail NW, Edmonton, AB

Chris Sieben Partner 780 720 0227 chris.sieben@cwedm.com

Karina Lopez Senior Associate 780 429 9393 karina.lopez@cwedm.com Kennedy Munro Associate 780 670 3042 kennedy.munro@cwedm.com

Cushman & Wakefield Edmonton is independently owned and operated / A Member of the Cushman & Wakefield Alliance. No warranty or representation express or implied is made to the accuracy or completeness of the information contained herein, and same is submitted subject to errors, omissions, change of price, rental or other conditions, withdrawal without notice, and to any special listing conditions imposed by the property owner(s). As applicable, we make no representation as to the condition of the property in question. April 16, 2024

PROPERTY HIGHLIGHTS

Prime Location: Strategically situated in a high-traffic area (accessed by both Yellowhead and St. Albert Trail) with excellent visibility and accessibility, ensuring maximum exposure for tenants.

Versatile Space: Flexible layout and ample square footage suitable for a variety of retail and industrial uses, accommodating different business needs.

Customizable Design: Opportunity for tenants to customize the space according to their branding and operational requirements, fostering a unique and tailored environment.

Parking Availability: Ample on-site parking for both customers and employees, ensuring convenience and ease of access.

Established Surroundings: Located in a thriving commercial district with a mix of complementary businesses, enhancing potential customer base.



PROPERTY DETAILS

MUNICIPAL ADDRESS 12610 St Albert Trail NW, Edmonton, AB

ZONING **Business Commercial (CB)**

NEIGHBOURHOOD Brown Industrial

BUILDING TYPE Retail/Industrial Showroom

BUILDING SIZE 30,631 SF (Showroom) 9,600 SF (Warehouse)

40,231 SF (Total)

YEAR BUILT 2004

LOADING (2) 10 x 12 Dock **CEILING HEIGHT** 22' Clear

PARKING Ample parking

AVAILABILITY June 1. 2024

LEASE RATE Market

OPERATING COSTS TBC


NOVA

ACCESS

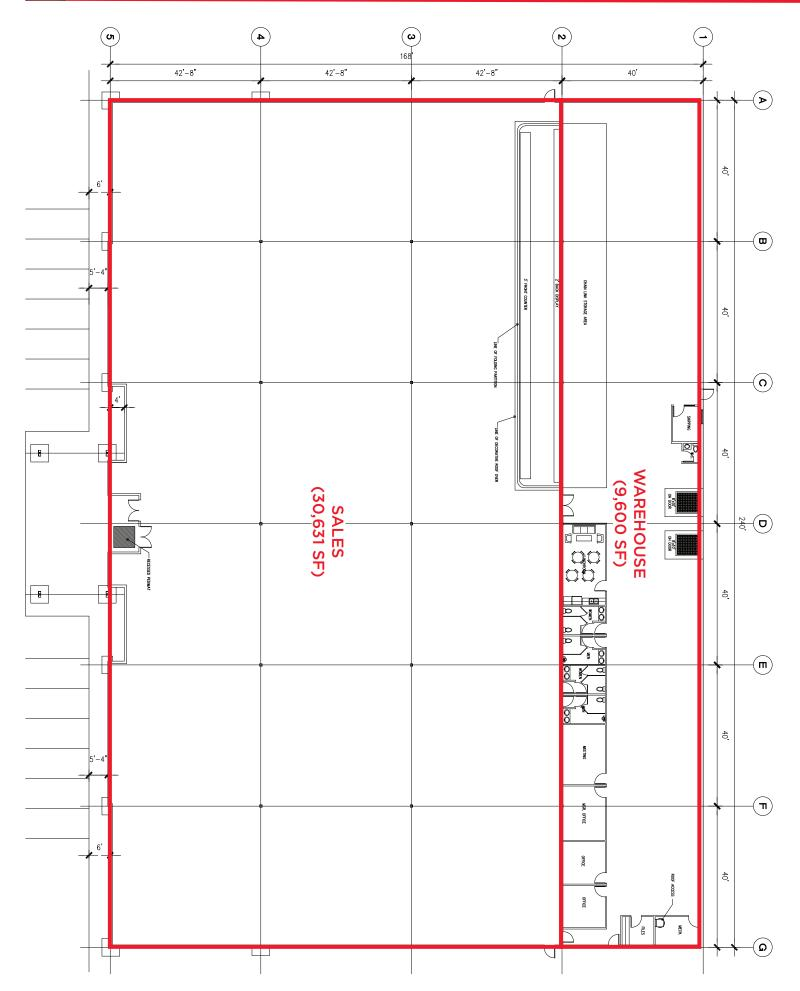
YELLOWHEAD TRAIL HIGHWAY

SITE

ACCESS



FLOOR PLAN





DEMOGRAPHICS

POPULATION

1 KM	3 KM	5 KM
4,676	43,240	121,409

HOUSEHOLDS

1 KM	3 KM	5 KM
1,652	16,511	59,924

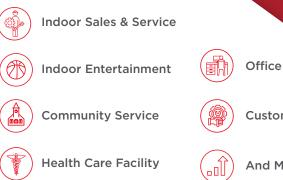
AVERAGE INCOME

1 KM	3 KM	5 KM
\$117,462	\$104,197	\$107,333

VEHICLES PER DAY

41,200 VPD on St. Albert Trail NW 72,000 Yellowhead Trail Highway

POTENTIAL USES



Custom Manufacturing

And Many More..

Chris Sieben Partner 780 720 0227 chris.sieben@cwedm.com karina.lopez@cwedm.com

Karina Lopez Senior Associate 780 429 9393

Kennedy Munro Associate 780 670 3042 kennedy.munro@cwedm.com

Cushman & Wakefield Edmonton is independently owned and operated / A Member of the Cushman & Wakefield Alliance. No warranty or representation express or implied is made to the accuracy or completeness of the information contained herein, and same is submitted subject to errors, omissions, change of price, rental or other conditions, withdrawal without notice, and to any special listing conditions imposed by the property owner(s). As applicable, we make no representation as to the condition of the property for properties in question. April 16, 2024