


GRANDISLE LANDS

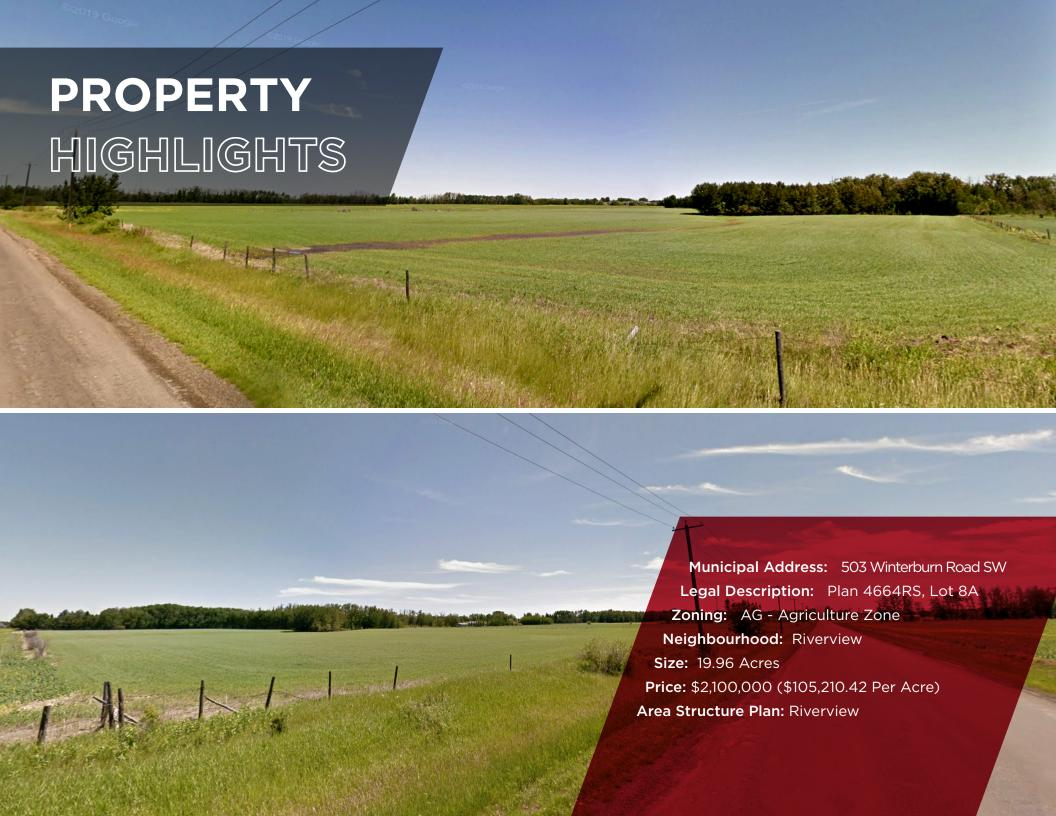
19.96 ACRES
OF AG ZONED LAND
WITHIN CITY LIMITS!

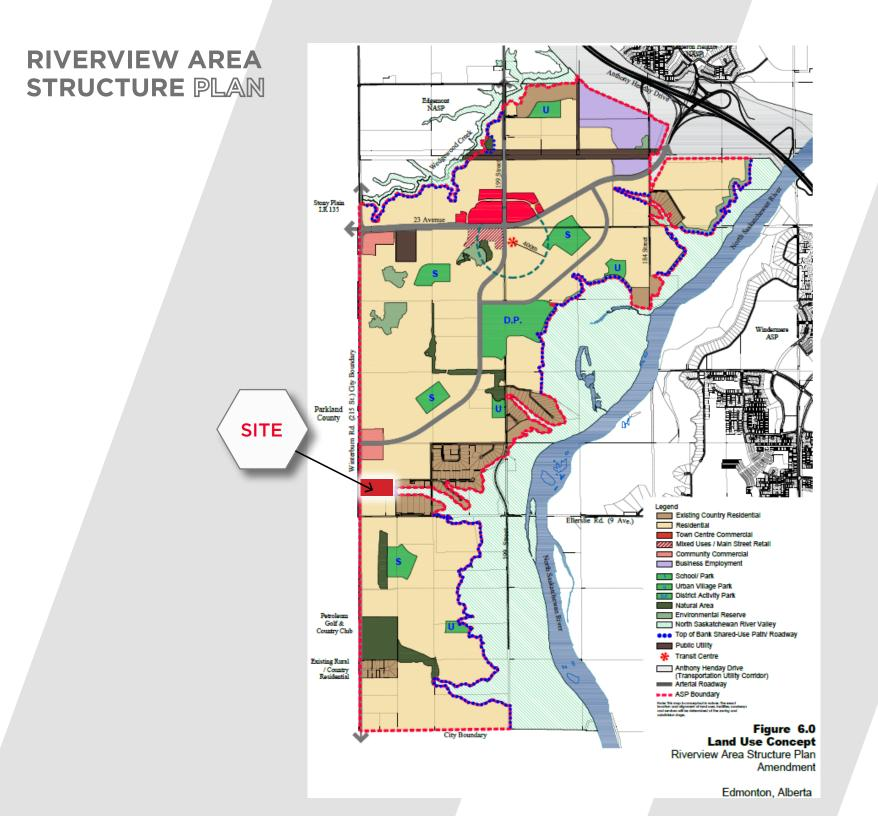
503 Winterburn Road SW, Edmonton, AB

John Shamey Partner 780 702 8079 john.shamey@cwedm.com Cushman & Wakefield Edmonton Suite 2700, TD Tower 10088 102 Avenue Edmonton, AB T5J 2Z1

Cushman & Wakefield Edmonton is independently owned and operated / A Member of the Cushman & Wakefield Alliance. No warranty or representation express or implied is mad to the accuracy or completeness of the information contained herein, and same is submitted subject to errors, omissions, change of price, rental or other conditions, withdrawal without notice, and to any special listing conditions imposed by the property owner(s). As applicable, we make no representation as to the condition of the property for properties in question. Sept 11, 2020







GRANDISLE LANDS





Cushman & Wakefield Edmonton Suite 2700, TD Tower 10088 - 102 Avenue Edmonton, AB T5Y 2Z1 www.cwedm.com **John Shamey**Partner
780 702 8079
john.shamey@cwedm.com

Cushman & Wakefield Edmonton is independently owned and operated / A Member of the Cushman & Wakefield Alliance. No warranty or representation, expressed or implied, is made as to the accuracy of the information contained herein, and same is submitted subject to errors, omissions, change of price, rental of other conditions, withdrawal without notice, and to any specific listing condition, imposed by our principals. As applicable, we make no representation as to the condition of the property (or properties) in question. Sept 14, 2020