

Cushman & Wakefield Edmonton

Suite 2700, TD Tower 10088 102 Avenue Edmonton, AB T5J 2Z1 cwedm.com **Gary Killips**

Partner 780 917 8332 gary.killips@cwedm.com **John Shamey**

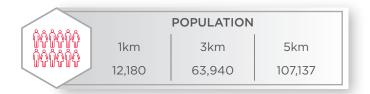
Partner 780 702 8079 john.shamey@cwedm.com Cody Miner, B.COMM. Sales Assistant

780 702 2982 cody.miner@cwedm.com

Cushman & Wakefield Edmonton is independently owned and operated / A Member of the Cushman & Wakefield Alliance. No warranty or representation express or implied is made to the accuracy or completeness of the information contained herein, and same is submitted subject to errors, omissions, change of price, rental or other conditions, withdrawal without notice, and to any special listing conditions imposed by the property owner(s). As applicable, we make no representation as to the condition of the property for properties in question. April 11, 2024

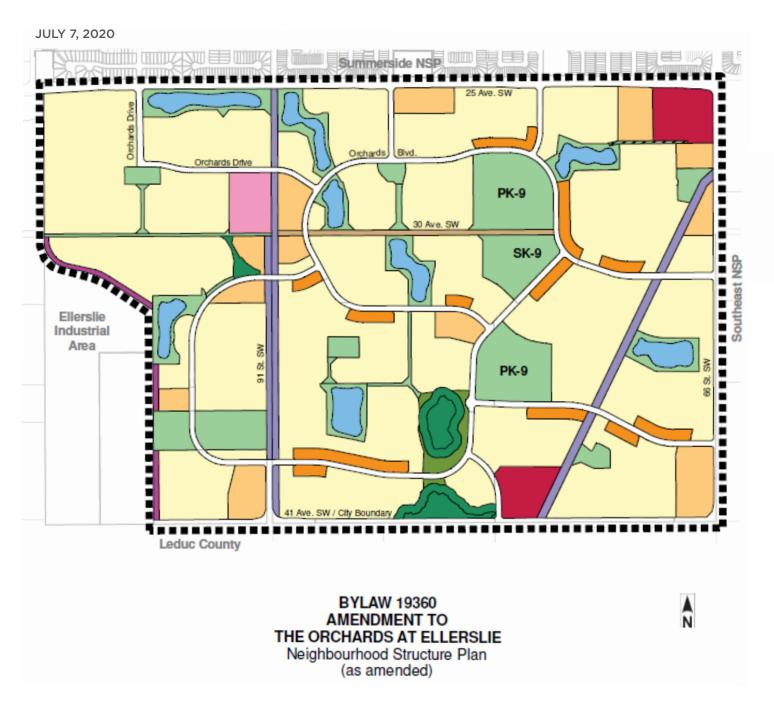


DEMOGRAPHICS





NEIGHBORHOOD STRUCTURE PLAN



LEGEND

- Low Density Residential

 Street Oriented Residential

 Medium Density Residential

 Commertcial

 Residents Associaction

 School/Park/Greenway

 Greenway (PUL)

 Natural Area (ER)

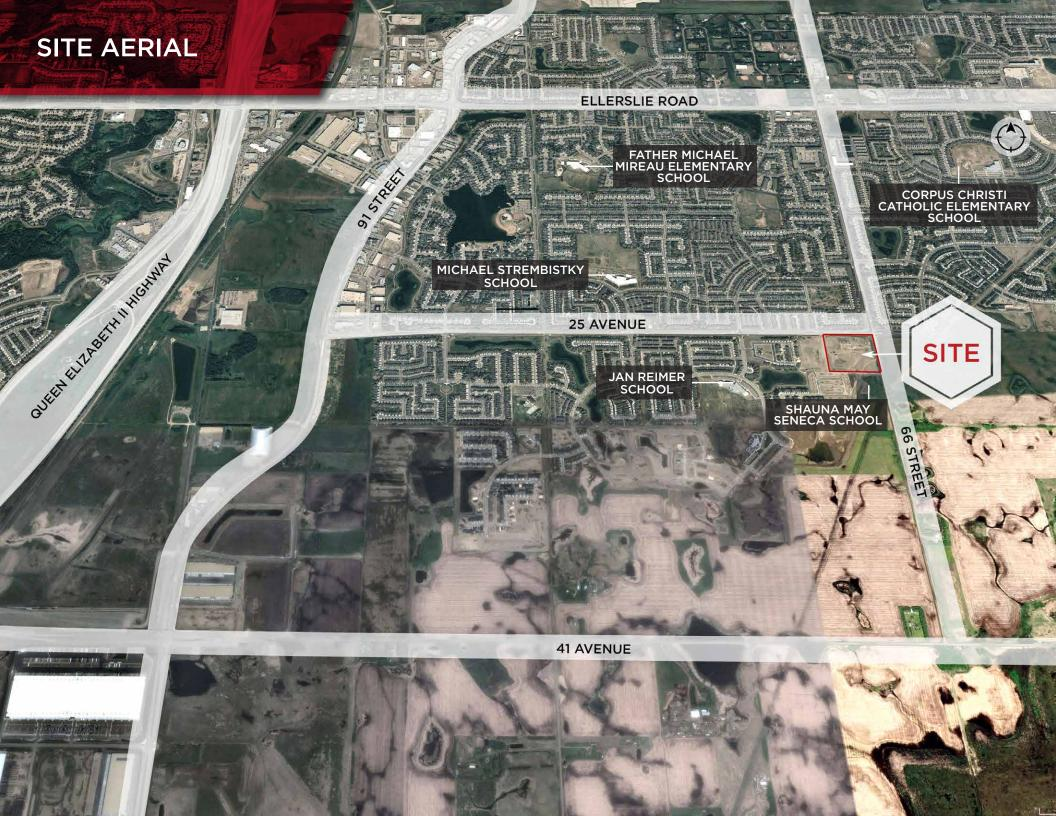
 Natural Area (MR)

 Open Space (30 Ave.)

 Transition Area
- Stormwater Manager Facility
 Utility/powerline/Pipeline Cooridor
- NSP Boundary
 Amendment Area

SITE PLAN

























Gary Killips
Partner
780 917 8332
gary.killips@cwedm.com

John Shamey Partner 780 702 8079 john.shamey@cwedm.com Cody Miner, B.COMM.
Sales Assistant
780 702 2982
cody.miner@cwedm.com